

INSTALLATION & OPERATIONAL INSTRUCTIONS

PRODUCT CODE: MX-3 DAY & NIGHT DOOR JAMMER

TOOLS REQUIRED: DRILL. LARGE CROSS HEAD SCREW DRIVER.
28MM DRILL BIT OR HOLE SAW . 3MM DRILL BIT FOR WOOD /10MM FOR CONCRETE OR CERAMIC . SAFETY GOGGLES

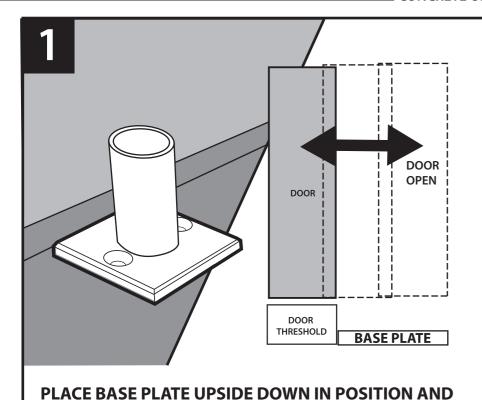
PRIOR TO INSTALLATION CHECK PLUMBING & ELECTRICAL WIRING



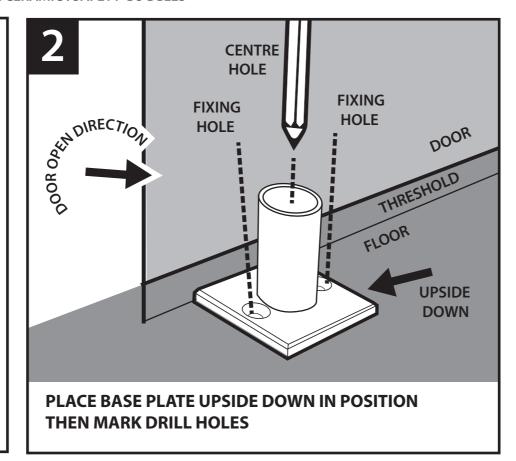
PLEASE USE COMMON SENSE AND BE SAFE AT ALL TIMES.

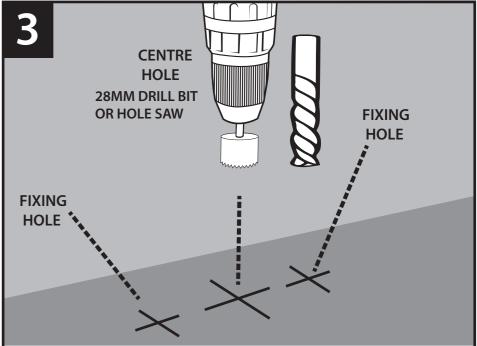


W W W . S E C U R I A N . S T O R E

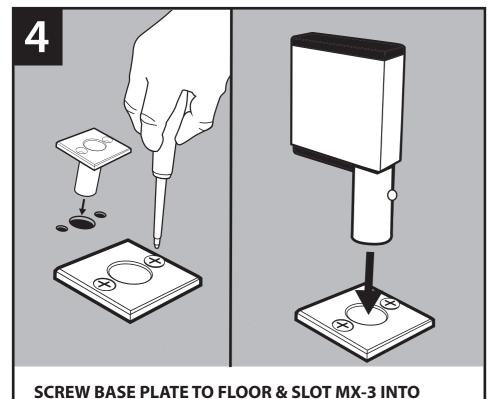


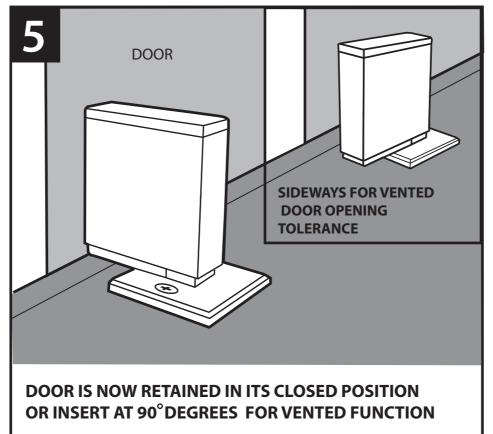
ENSURE DOOR CLEARS BASE PLATE.

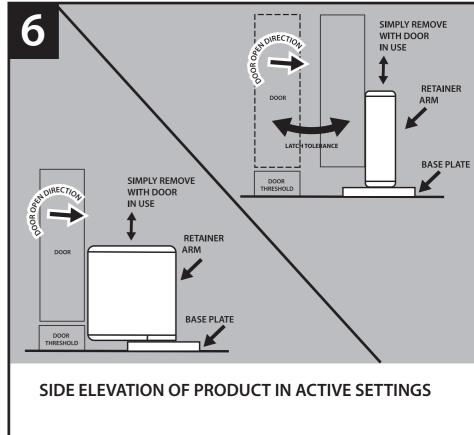




DRILL CENTRAL HOLE WITH A 28MM DRILL BIT OR HOLE SAW DEPENDING ON SURFACE. THEN DRILL FIXING HOLES 3MM DRILL BIT FOR WOOD /10MM FOR CONCRETE OR CERAMIC







CENTRE HOLE